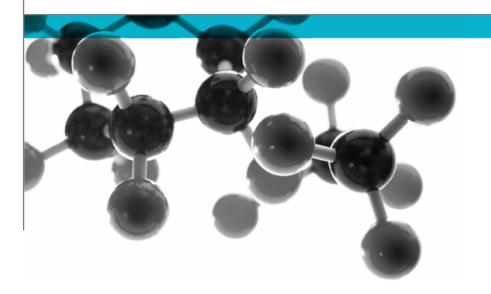


## **BS EN ISO 10140-2:2010**



**Test of: Fire Stopping Product** 

Acoustics - Laboratory measurement of sound insulation of building elements. Measurement of airborne sound insulation

A Report To: Dana Lim A/S Københavnsvej 220 DK-4600 Køge Denmark

Document Reference: BMT/MTP/F14022/AR5

Date: 25/08/2020

Copy: 1

Issue No.: 1

Page 1

The details of the sponsor of test report BMT/MTP/F14022 are held on file by Warringtonfire. This report is additional to that issued as BMT/MTP/F14022 and dated 1st September 2014. The original report shall remain valid and is not replaced by the additional report.







### **Contents**

Page No.

Sun	nmary of Performance	3
1	Introduction	4
2	Test Specimen Details	5
3	Methodology	6
4	Parameters & Limitations	7
5	Authorisation	8
App	pendix 1 – Summary of Results & Test Data Sheets Specimen Only (2 Pages)	9
App	pendix 2 – Summary of Results & Test Data Sheets, Specimen and Partition (2 Pages)	.10
App	pendix 3 – Summary of Results & Test Data Sheets, Specimen, Partition and Dnew (2 Pages	11
Δnr	pendix 4 – Client Drawings (2 Pages)	12

Document No.: BMT/MTP/F14022/AR5 Page No.:

Author: Jamie Nelson Issue Date:

Sponsor: Dana Lim A/S Issue No.:

HAC-MRA

2 of 12

25/08/2020





## **Summary of Performance**

The following performance was achieved from the specimens tested. Full details of the testing and specimen construction are described in the report.

Test No.	Product Name	Product Type	Test Notes	Test Result Specimen Only $R_{w}$ (C;C <sub>tr</sub> )	Test Result Specimen and Partition $R_w$ (C;C <sub>tr</sub> )	Test Results Specimen, Partition and D <sub>new</sub>
1	FireGuard A565	Fire Stopping Product	FireGuard A565 Sealant on source room side of wall, 15mm deep x 60mm wide x 2000mm high, with 55mm deep Stonewool (60kg/m³) backing, see appendix 4 for details.	51 (-1;-6) dB	63 (-1;-7) dB	61 (-1;-6) dB
2	FireGuard A565	Fire Stopping Product	FireGuard A565 Sealant on source room side of wall, 25mm deep x 60mm wide x 2000mm high, with 55mm deep Stonewool (60kg/m³) backing, see appendix 4 for details.	51 (-1;-6) dB	63 (-1;-7) dB	61 (-1;-6) dB

Document No.: BMT/MTP/F14022/AR5 Page No.: 3 of 12

Author: Jamie Nelson Issue Date: 25/08/2020

Sponsor: Dana Lim A/S Issue No.: 1







#### 1 Introduction

The test specimen was supplied by the sponsor and delivered to WARRINGTONFIRE on 28<sup>th</sup> January 2014. The specimen was installed into a timber stud partition within the test chamber by Warringtonfire.

#### **Test Details**

The specimen was tested to BS EN ISO 10140-2:2010 Acoustics - Laboratory measurement of sound insulation of building elements. Measurement of airborne sound insulation

Testing was conducted at Warringtonfire, Chiltern House, Stocking Lane, Hughenden Valley, Buckinghamshire. HP14 4ND on the 28 January 2014.

For details of the testing, please see Section 3, Methodology.

#### **Supporting Construction Description**

The partition consisted of two wall leaves separated by a 150mm air gap. Each wall leaf was constructed of nominal 45mm x 90mm softwood studs at 600mm centres with three layers of 15mm plasterboard on each face. The stud wall cavities were filled with 100mm thick Stonewool insulation.

#### **Laboratory Construction Details**

The laboratory consists of a source room and a receive room that are completely separated by a 50mm gap filled with mineral wool. Intersections of the floor, wall and ceiling planes are all perpendicular. The rooms have opposite openings for the installation of the test specimen formed by masonry piers and lintels. The depth of the piers is greater in the source room than the receive room.

The walls are of timber frame construction, approx. 190mm thick, symmetrical through the thickness. Studs are 90mm deep at 600mm centres with mineral wool insulation between them. Resilient bars approx. 20mm deep are fixed to the studwork. Two layers of 15mm gypsum board are fixed to the bars on both the inner and outer face.

The ceilings consist of 150mm deep timber joists with mineral wool insulation installed between joists. Resilient bars approx. 20mm deep are fixed to the lower edge of the joists. Two layers of 15mm gypsum board are fixed to the bars on the inner face only.

The floors are assembled from sound absorbing boards on a rubber underlay.

#### Dimensions:

	Volume	Width	Length	Height
	m³	m	m	m
Source room	86	5.49	6.29	2.49
Receive room	63	5.49	4.61	2.49

Document No.: BMT/MTP/F14022/AR5 Page No.: 4 of 12

Author: Jamie Nelson Issue Date: 25/08/2020

Sponsor: Dana Lim A/S Issue No.:







### 2 Test Specimen Details

Certificate Ref.	Test Identification
BMT/MTP/F14022/AR5/P001	FireGuard A565 Sealant on source room side of wall, 15mm deep x 60mm wide x 2000mm high, with 55mm deep Stonewool (60kg/m³) backing, see appendix 4 for details.
BMT/MTP/F14022/AR5/P002	FireGuard A565 Sealant on source room side of wall, 25mm deep x 60mm wide x 2000mm high, with 55mm deep Stonewool (60kg/m³) backing, see appendix 4 for details.

 Document No.:
 BMT/MTP/F14022/AR5
 Page No.:
 5 of 12

 Author:
 Jamie Nelson
 Issue Date:
 25/08/2020

 Sponsor:
 Dana Lim A/S
 Issue No.:
 1







### 3 Methodology

#### **Airborne Sound Insulation Test**

- The loudspeakers were placed in the corners of the source room
- The sound level meter was calibrated prior to testing.
- 5 measurements were taken in the source room, at fixed positions.
- 5 measurements were taken in the receive room at fixed positions.
- Background measurements were taking at each third octave frequency between 50Hz and 5000Hz.
- 6 Reverberation measurements were taken in the receive room, in accordance with BS EN ISO 3382-2:2008 interrupted, engineering method.
- Calculations, including C & Ctr, were carried out in accordance with BS EN ISO 717-1
- Single number ratings in accordance with BS EN ISO 717-1 are based on results obtained by laboratory measurements.
- The sound reduction index was calculated using the following formula from BS EN ISO 10140-2:2010:

$$R_w = L1 - L2 + 10Log\left(\frac{S}{A}\right)dB$$

Where:

L1 is the logarithmic average of the source room measurements L2 is the logarithmic average of the receive room measurements S is the area of the test specimen

A is the equivalent absorption area, where  $A = \frac{0.16V}{T}$ 

Where:

V = The volume of the receive room

T = the reverberation time measured in seconds

- 1. Logarithmic average of 5 Measurements (L1 & L2)
- 2. Deduction of L1s from L2s
- 3. Area of test specimen (S) divided by equivalent sound absorption area (A)
- 4. Weighted Final Result R<sub>w</sub> dB

#### **Test Equipment**

Equipment	Equipment reference number
Bruel & Kjaer Sound Level Meter (Type 2270)	ACT-009
Bruel & Kjaer Microphones (Type 4189)	ACT-010 & ACT-016
Bruel & Kjaer Calibrator (Type 4231)	ACT-011
Amplifiers	ACT-007 & ACT-020
Noise Generators	ACT-008 & ACT-009
Loudspeakers (EV ZX1-90PA)	ACT-006, ACT-021, ACT-022
Graphic Equaliser (DBX Dual Channel)	ACT-023

Document No.: BMT/MTP/F14022/AR5 Page No.: 6 of 12

Author: Jamie Nelson Issue Date: 25/08/2020

Sponsor: Dana Lim A/S Issue No.:







#### 4 Parameters & Limitations

#### **Parameters**

The test fulfilled all criteria required of ISO 10140-2, including:

- Sound level meter (microphone) was located as required
- Sound sources (loudspeakers) were located as required
- Reverberation Time readings were greater than 20dB but not so large that the observed decay cannot be represented by a straight line.
- Background noise measurements were 10dB below L2 measurements.
- Temperature was reported to within ± 0.1°C
- Barometric pressure was reported to within ± 0.01 Mbar (±1 Pa)
- Humidity was reported to within ± 1%
- Frequencies 50Hz, 63Hz and 80Hz are outside of our UKAS accreditation, and are for reference only. These frequencies do not affect the over R<sub>w</sub> figure.
- R'<sub>max</sub> of the test chambers was measured to be 65dB
- The test chambers are two cuboid rooms 5.49m wide and a ceiling height of 2.58m, volumes of chambers for testing are reported with the individual test data

#### Limitations

- The results only relate to the behaviour of the specimen submitted for test, as described in the Technical Specification (Section 2), and under the particular conditions of test.
- The results are not intended to be the sole criteria for assessing the acoustic performance of the element in use nor do they necessarily reflect the actual behaviour once installed on site.
- The specification and interpretation of test methods are the subject of ongoing development and refinement. Changes in associated legislation may also occur. For these reasons it is recommended that the relevance of test reports over 5 years old should be considered by the user. WARRINGTONFIRE will be able to offer a review of the procedures adopted for a particular test to ensure that they are consistent with current practices.
- The results are solely for use by the sponsor and the stated purpose.
- The sponsor cannot rely on information provided without consent from WARRINGTONFIRE.
- Any recommendations are specific to the assignment and the sponsor.
- Extracts from the report are not permitted.

Document No.: BMT/MTP/F14022/AR5 Page No.: 7 of 12

Author: Jamie Nelson Issue Date: 25/08/2020

Sponsor: Dana Lim A/S Issue No.: 1







### 5 Authorisation

	Issued by:	Authorised by:
Signature:	13	L. G.M.
Name:	Jamie Nelson	Lee Grant-Riach
Title:	Technical Officer	Lead Technical Officer
Date of Issue	25/08/2020	25/08/2020

Document No.: BMT/MTP/F14022/AR5 Page No.: 8 of 12

Author: Jamie Nelson Issue Date: 25/08/2020

Sponsor: Dana Lim A/S Issue No.: 1







# Appendix 1 – Summary of Results & Test Data Sheets Specimen Only (2 Pages)

Product Name	FireGuard A565
Product Type	Fire Stopping Product

Data Sheet Ref.	Variations		Test Result R <sub>w</sub> (C;C <sub>tr</sub> )
BMT/MTP/F14022/ AR5/P001	Test Notes	FireGuard A565 Sealant on source room side of wall, 15mm deep x 60mm wide x 2000mm high, with 55mm deep Stonewool (60kg/m³) backing, see appendix 4 for details.	51 (-1;-6) dB
BMT/MTP/F14022/ AR5/P002	Test Notes	FireGuard A565 Sealant on source room side of wall, 25mm deep x 60mm wide x 2000mm high, with 55mm deep Stonewool (60kg/m³) backing, see appendix 4 for details.	51 (-1;-6) dB

Document No.: BMT/MTP/F14022/AR5 Page No.: 9 of 12

Author: Jamie Nelson Issue Date: 25/08/2020

Sponsor: Dana Lim A/S Issue No.: 1











1762

Sponsor:	Dana Lim A/S
Product Name/Desc.	FireGuard A565
Product Type	Fire Stopping Product
Material Type	Sealant
Variations:	

Test Notes

FireGuard A565 Sealant on source room side of wall, 15mm deep x 60mm wide x 2000mm high, with 55mm deep Stonewool ( $60 \text{kg/m}^3$ ) backing, see appendix 4 for details.

For detailed technical specification, please refer to Section 2 of the report

## Data sheet Ref. BMT/MTP/F14022/AR5/P001 Date of Test: 28/01/2014

Source Room Volume: 86.00 m<sup>3</sup>
Receive Room Volume: 63.00 m<sup>3</sup>
Specimen Installed By: Client
Area of Specimen (S): 1.00 m<sup>2</sup>

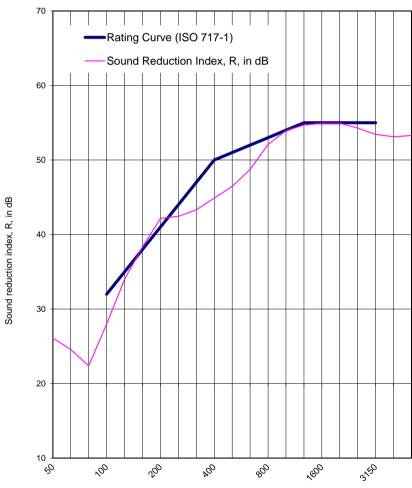
Sour. Rec.

 Temp. in Test Rooms:
 17.1
 17.1
 °C

 Static Pressure:
 100900.0
 100900.0
 Pa

 Humidity in Test Rooms:
 52.3
 52.3
 %

f, Hz	R	,dB	
50 <sup>+</sup>		26.1	
63 <sup>+</sup>		24.6	
80 <sup>+</sup>		22.4	
100		28.0	个
125		34.0	
160		38.4	17-1
200		42.2	SO 7
250	-	42.4	j Fj
315	-	43.3	ce v
400		44.9	rdan
500		46.5	acco
630		48.7	ing in
800		52.1	or rat
1000		53.9	ge fe
1250		54.7	ran /
1600		54.9	enc
2000		54.9	regu
2500	≥	54.3	li I
3150	≥	53.4	ļ↓
4000	≥	53.1	
5000	2	53.3	
AAD		-26.9	



Frequency, f, Hz

R <sub>w</sub> =	51 dB	C <sub>(50 - 3150)</sub> =	-3 dB	C <sub>tr (50 - 3150)</sub> =	-11	dB
$R_w + C =$	50 dB	C <sub>(50 - 5000)</sub> =		C <sub>tr (50 - 5000)</sub> =		
$R_w + C_{tr} =$	45 dB	C <sub>(100 - 5000)</sub> =	-1 dB	$C_{tr\ (100 - 5000)} =$	-6	dB



Jamie Nelson Technical Officer

The legal validity of this report can only be claimed on presentation of the complete report

Report for: Dana Lim A/S

 $<sup>\, \</sup>geq \,$  indicates that the measurement at this frequency was corrected for background noise

<sup>†</sup> indicates that the frequency is outside of our UKAS accreditation and is for information only







1762

Sponsor:	Dana Lim A/S
Product Name/Desc.	FireGuard A565
Product Type	Fire Stopping Product
Material Type	Sealant
Variations:	

Variations: Test Notes

FireGuard A565 Sealant on source room side of wall, 25mm deep x 60mm wide x 2000mm high, with 55mm deep Stonewool ( $60 \text{kg/m}^3$ ) backing, see appendix 4 for details.

For detailed technical specification, please refer to Section 2 of the report

## Data sheet Ref. BMT/MTP/F14022/AR5/P002 Date of Test: 28/01/2014

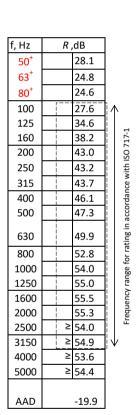
Source Room Volume: 86.00 m<sup>3</sup>
Receive Room Volume: 63.00 m<sup>3</sup>
Specimen Installed By: Client
Area of Specimen (S): 1.00 m<sup>2</sup>

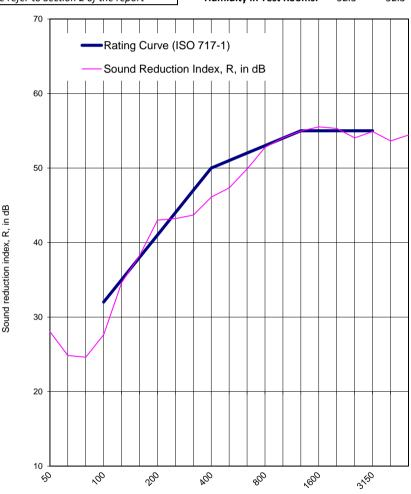
Sour. Rec.

 Temp. in Test Rooms:
 17.1
 17.1
 °C

 Static Pressure:
 100900.0
 100900.0
 Pa

Humidity in Test Rooms: 52.3 52.3 %





Frequency, f, Hz

$R_{\rm w} =$	51 dB	C <sub>(50 - 3150)</sub> =	-2 dB	$C_{tr\ (50-3150)} =$	-10	dB
$R_w + C =$	50 dB	C <sub>(50 - 5000)</sub> =	-1 dB	$C_{tr\ (50 - 5000)} =$	-10	dB
$R_w + C_{tr} =$	45 dB	C <sub>(100 - 5000)</sub> =	0 dB	$C_{tr (100 - 5000)} =$	-6	dB



The legal validity of this report can only be claimed on presentation of the complete report

Report for: Dana Lim A/S

 $<sup>\, \</sup>geq \,$  indicates that the measurement at this frequency was corrected for background noise

<sup>&</sup>lt;sup>†</sup> indicates that the frequency is outside of our UKAS accreditation and is for information only



# Appendix 2 – Summary of Results & Test Data Sheets, Specimen and Partition (2 Pages)

Product Name	FireGuard A565
Product Type	Fire Stopping Product

Data Sheet Ref.	Variations		Test Result R <sub>w</sub> (C;C <sub>tr</sub> )
BMT/MTP/F14022/ AR5/P001	Test Notes	FireGuard A565 Sealant on source room side of wall, 15mm deep x 60mm wide x 2000mm high, with 55mm deep Stonewool (60kg/m³) backing, see appendix 4 for details.	63 (-1;-7) dB
BMT/MTP/F14022/ AR5/P002	Test Notes	FireGuard A565 Sealant on source room side of wall, 25mm deep x 60mm wide x 2000mm high, with 55mm deep Stonewool (60kg/m³) backing, see appendix 4 for details.	63 (-1;-7) dB

Document No.: BMT/MTP/F14022/AR5 Page No.: 10 of 12

Author: Jamie Nelson Issue Date: 25/08/2020

Sponsor: Dana Lim A/S Issue No.: 1











1762

Sponsor:	Dana Lim A/S
Product Name/Desc.	FireGuard A565
Product Type	Fire Stopping Product
Material Type	Sealant
Variations:	
Test Notes	
	FireGuard A565 Sealant on source room side of wall, 15mm

FireGuard A565 Sealant on source room side of wall, 15mm deep x 60mm wide x 2000mm high, with 55mm deep Stonewool (60kg/m³) backing, see appendix 4 for details.

For detailed technical specification, please refer to Section 2 of the report

## Data sheet Ref. BMT/MTP/F14022/AR5/P001 Date of Test: 28/01/2014

Source Room Volume: 86.00 m³

Receive Room Volume: 63.00 m³

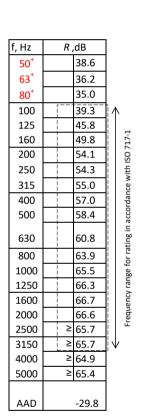
Specimen Installed By: Client

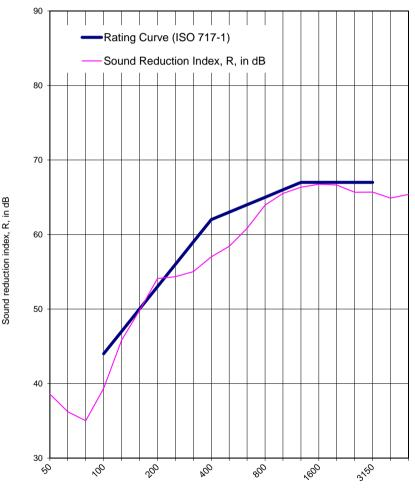
Area of Specimen (S): 14.20 m²

Sour. Rec.

**Temp. in Test Rooms:** 17.1 17.1 °C **Static Pressure:** 100900.0 100900.0 Pa

 $\begin{tabular}{lll} \textbf{Humidity in Test Rooms:} & 52.3 & 52.3 & \% \end{tabular}$ 





Frequency, f, Hz

R <sub>w</sub> =	63 dB	C <sub>(50 - 3150)</sub> =	-3 dB	C <sub>tr (50 - 3150)</sub> =	-11	dB
R <sub>w</sub> +C =		C <sub>(50 - 5000)</sub> =		C <sub>tr (50 - 5000)</sub> =		
$R_w + C_{tr} =$	56 dB	C <sub>(100 - 5000)</sub> =	-1 dB	$C_{tr (100 - 5000)} =$	-7	dB



<sup>≥</sup> indicates that the measurement at this frequency was corrected for background noise

The legal validity of this report can only be claimed on presentation of the complete report

Report for: Dana Lim A/S

<sup>&</sup>lt;sup>†</sup> indicates that the frequency is outside of our UKAS accreditation and is for information only







1762

Sponsor:	Dana Lim A/S
Product Name/Desc.	FireGuard A565
Product Type	Fire Stopping Product
Material Type	Sealant
Variations:	
Test Notes	
	FireGuard A565 Sealant on source room side of wall, 25mm
	deep x 60mm wide x 2000mm high, with 55mm deep

Stonewool (60kg/m³) backing, see appendix 4 for details.

## Data sheet Ref. BMT/MTP/F14022/AR5/P002 Date of Test: 28/01/2014

Source Room Volume: 86.00 m<sup>3</sup>
Receive Room Volume: 63.00 m<sup>3</sup>
Specimen Installed By: Client
Area of Specimen (S): 14.20 m<sup>2</sup>

Sour. Rec.

 Temp. in Test Rooms:
 17.1
 17.1
 °C

 Static Pressure:
 100900.0
 100900.0
 Pa

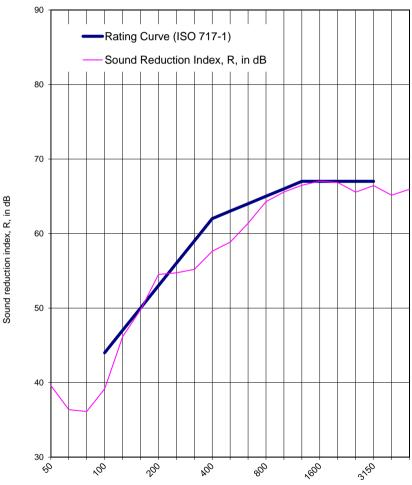
 Humidity in Test Rooms:
 52.3
 52.3
 %

For detailed technical specification, please refer to Section 2 of the report							
90							
90 -						Т	

f, Hz	R		
50 <sup>+</sup>		39.6	
63 <sup>+</sup>		36.4	
80 <sup>+</sup>		36.1	
100	-	39.2	1
125		46.2	
160		49.8	17-3
200		54.5	SO 7
250		54.7	lith
315	-	55.2	ce v
400		57.6	rdan
500		58.9	acco
630		61.4	Frequency range for rating in accordance with ISO 717-1
800	-	64.3	or ra
1000		65.6	ge f
1250		66.5	ran
1600		67.0	enc
2000		66.8	requ
2500	≥	65.6	-
3150	٨	66.4	$ \downarrow$
4000	≥	65.2	
5000	2	65.9	

-25.9

AAD



Frequency, f, Hz

$R_{\rm w} =$	63 dB	C <sub>(50 - 3150)</sub> =	-2 dB	$C_{tr (50 - 3150)} =$	-11	dB
$R_w + C =$	62 dB	C <sub>(50 - 5000)</sub> =	-2 dB	$C_{tr\ (50 - 5000)} =$	-11	dB
$R_w + C_{tr} =$	56 dB	C <sub>(100 - 5000)</sub> =	-1 dB	$C_{tr (100 - 5000)} =$	-7	dB
$R_w + C_{tr} =$	56 dB	C <sub>(100 - 5000)</sub> =	-1 dB	$C_{\text{tr }(100-5000)} =$	-7	dB



<sup>≥</sup> indicates that the measurement at this frequency was corrected for background noise

The legal validity of this report can only be claimed on presentation of the complete report

Report for: Dana Lim A/S

<sup>†</sup> indicates that the frequency is outside of our UKAS accreditation and is for information only



# Appendix 3 – Summary of Results & Test Data Sheets, Specimen, Partition and Dnew (2 Pages)

Product Name	FireGuard A565
Product Type	Fire Stopping Product

Data Sheet Ref.	Variations		Test Result R <sub>w</sub> (C;C <sub>tr</sub> )
BMT/MTP/F14022/ AR5/P001	Test Notes	FireGuard A565 Sealant on source room side of wall, 15mm deep x 60mm wide x 2000mm high, with 55mm deep Stonewool (60kg/m³) backing, see appendix 4 for details.	61 (-1;-6) dB
BMT/MTP/F14022/ AR5/P002	Test Notes	FireGuard A565 Sealant on source room side of wall, 25mm deep x 60mm wide x 2000mm high, with 55mm deep Stonewool (60kg/m³) backing, see appendix 4 for details.	61 (-1;-6) dB

Document No.: BMT/MTP/F14022/AR5 Page No.: 11 of 12

Author: Jamie Nelson Issue Date: 25/08/2020

Sponsor: Dana Lim A/S Issue No.: 1











1762

Ref. No.: BMT/MTP/F14022/AR5//P001

Date of Test: 28/01/2014

Source Room Volume: 86.00 m<sup>3</sup>
Receive Room Volume: 63.00 m<sup>3</sup>

Temperature in Test Rooms: 17.1 °C

Test Specimen Installed By: Client

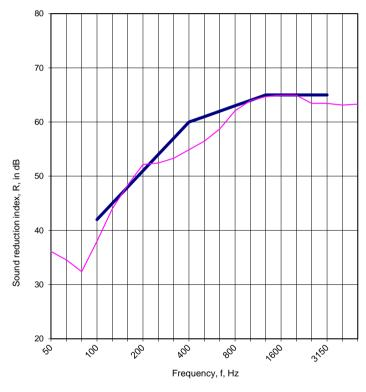
Static Pressure: 10090.0 Pa Humidity in Test Rooms: 52.3 %

Sponsor: Dana Lim A/S

Test Specimen Description: FireGuard A565 Sealant on source room side of wall, 15mm deep x 60mm wide x 2000mm high, with 55mm deep

Stonewool (60kg/m³) backing, see appendix 4 for details.

f, Hz	R,dB	
50 <sup>+</sup>	36.1	
63 <sup>+</sup>	34.6	
80 <sup>+</sup>	32.4	
100	38.0	<b>一</b>
125	44.0	
160	48.4	717
200	52.2	- I SC
250	52.4	wit
315	53.3	Frequency range for rating in accordance with ISO 717-1
400	54.9	ord
500	56.5	u acc
630	58.7	l ge
800	62.1	_ i at
1000	63.9	
1250	64.7	_i   Bu
1600	64.9	ncy
2000	64.9	dne
2500	≥ 63.4	7 2
3150	<b>≥</b> 63.4	_   ↓
4000	≥ 63.1	
5000	≥ 63.3	
AAD	-27.7	



Rating Curve (ISO 717-1) — Sound Reduction Index, R, in dB

 $D_{n,e,w} = 61 \text{ dB}$   $D_{n,e,w} + C = 60 \text{ dB}$  $D_{n,e,w} + C_{tr} = 55 \text{ dB}$ 

Jamie Nelson Technical Officer

The legal validity of this report can only be claimed on presentation of the complete report

Report for: Dana Lim A/S

Report Ref: BMT/MTP/F14022/AR5 Page 1 of 9

indicates that the frequency is outside of our UKAS accreditation and is for information only







1762

88.80 m<sup>3</sup> 67.50 m<sup>3</sup>

Ref. No.: BMT/MTP/F14022/AR5//P002

Source Room Volume:

Receive Room Volume:

Date of Test: 28/01/2014

Sponsor: Dana Lim A/S
Test Specimen Installed By: Client

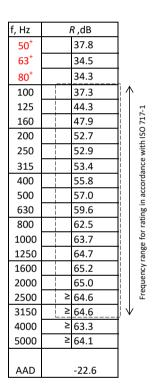
Temperature in Test Rooms: 17.1 °C

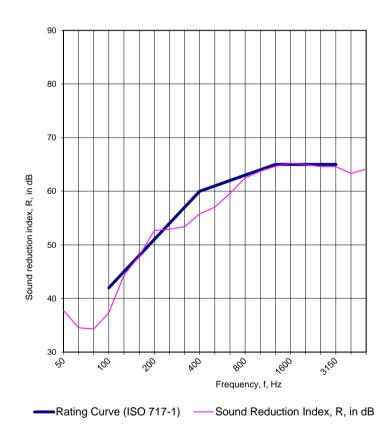
Static Pressure: 10090.0 Pa

Humidity in Test Rooms: 52.3~%

**Test Specimen Description:** FireGuard A565 Sealant on source room side of wall, 25mm deep x 60mm wide x 2000mm high, with 55mm deep

Stonewool (60kg/m³) backing, see appendix 4 for details.





$D_{n,e,w} =$	61 dB
$D_{n,e,w}+C =$	60 dB
$D_{n,e,w}+C_{tr} =$	55 dB

C <sub>(50 - 3150)</sub> =	-2 dB	$C_{tr\ (50-3150)} =$	-10	dB	
C <sub>(50 - 5000)</sub> =	-1 dB	$C_{tr\ (50 - 5000)} =$	-11	dB	
C <sub>(100 - 5000)</sub> =	-1 dB	$C_{tr (100 - 5000)} =$	-7	dB	

Jamie Nelson Technical Officer

The legal validity of this report can only be claimed on presentation of the complete report

Report for: Dana Lim A/S

Report Ref: BMT/BMT/MTP/F14022/AR5 Page 2 of 9

<sup>&</sup>lt;sup>†</sup> indicates that the frequency is outside of our UKAS accreditation and is for information only



## **Appendix 4 – Client Drawings (2 Pages)**

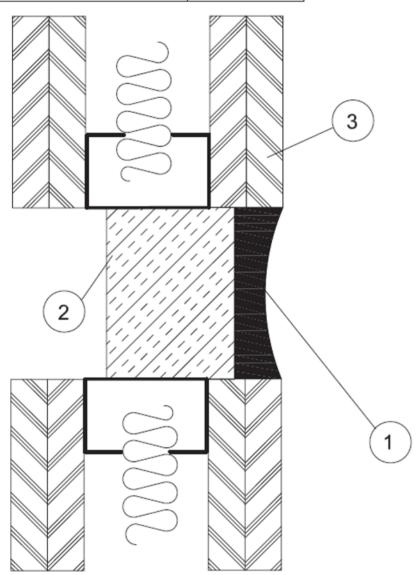
Document No.: BMT/MTP/F14022/AR5 Page No.: 12 of 12 Author: Jamie Nelson Issue Date: 25/08/2020 Sponsor: Dana Lim A/S Issue No.:





## FireGuard A565 SEALANT TESTED TO EN 10140-2:2010 THROUGH A FLEXIBLE CONSTRUCTION

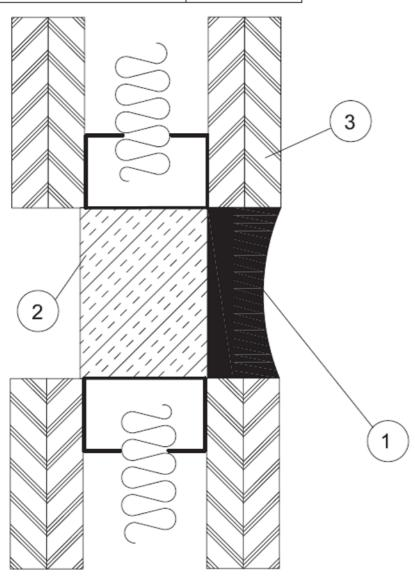
ACOUSTIC TEST RESULTS			
Partition & Sealant Result 63 Rw dB			
Sealant Result	51 Rw dB		
Sealant Result	61 Dnew dB		



- 1 FireGuard A565 sealant to one side of wall 15mm depth
- 2 55mm depth stone wool 60kg density
- 3 Constructing element rated to 65dB

## FireGuard A565 SEALANT TESTED TO EN 10140-2:2010 THROUGH A FLEXIBLE CONSTRUCTION

ACOUSTIC TEST RESULTS			
Partition & Sealant Result 63 Rw dB			
Sealant Result	51 Rw dB		
Sealant Result	61 Dnew dB		



- 1 FireGuard A565 sealant to one side of wall 25mm depth
- 2 55mm depth stone wool 60kg density
- 3 Constructing element rated to 65dB